

Electronic Check Stubs: Website User Guide for Employees

Viewing your pay stubs online is convenient and secure. Simply log onto your online account and click on "Pay Stubs" under "My Account". This User Guide will help you get started!

Sign In

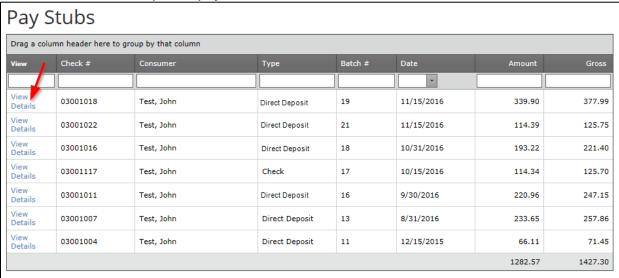
You must register before you can sign in. A guide to registering is located under the Help tab.

My Account

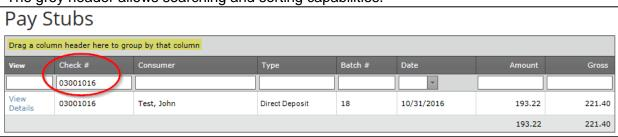
After Veridian Fiscal Solutions issues payroll, your pay stub will be viewable under My Account → Pay Stubs.



• The Pay Stubs page lists all current and historical payments. By clicking on "View Details", you can view the information about that specific payment.



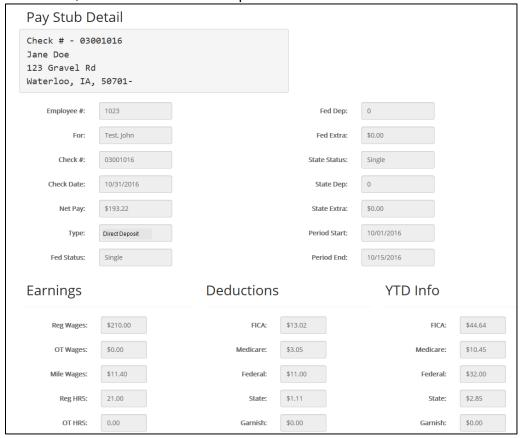
• The grey header allows searching and sorting capabilities.



cco_6/18 1

Viewing Details

The View Details page will list all of the specific information related to the payment including earnings, deductions, and hours and services paid.



• If printing Pay Stub Detail, use your internet options to navigate to file, print.

Sign Out

• Please click "Sign Out" to leave the website.

Other helpful information

If you have questions about using the website, send us a message using the online form located under the "Help" and "Contact Us" tab. You can also contact us in any of these other ways:

Email: ccoiowa@veridiancu.org

Phone: 866-226-4692

cco_6/18